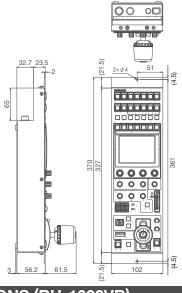
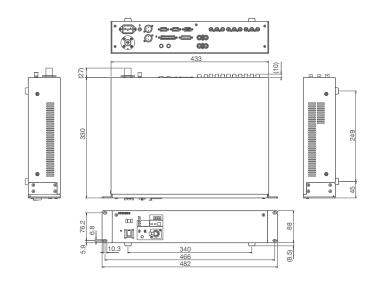
DIMENSIONS (RU-1500JY)

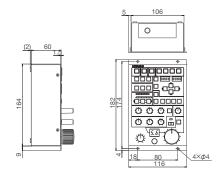
DIMENSIONS (CU-HD500)

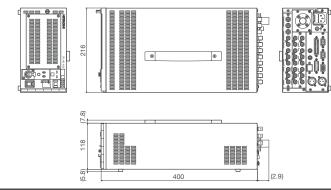




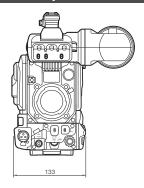
DIMENSIONS (RU-1000VR)

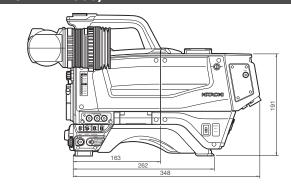







DIMENSIONS (Z-HD6000 with CA-HF1000)







These Specifications are subject to change without notice.

URL: https://www.hitachi-kokusai.co.jp/global/en/index.html 32, Miyuki-cho, kodaira-shi, Tokyo 187-8511, Japan

Hitachi Kokusai Electric Asia (Singapore) Pte. Ltd. URL: http://www.hitachi-kokusai.com.sg/

Phone: +81-50-3383-3432, Fax: +81-42-322-3303

7 Tampines Grande, #02-02A Hitachi Square,

Phone: +65-(0)6212-1945, Fax: +65-(0)6231-2429

Hitachi Kokusai Electric America, Ltd.

CAUTION: To ensure safe operation, please read the instruction manual before using this product.

URL: http://www.hitachikokusai.us/

Headquarters

104 Feeding Hills Road Southwick, MA 01077, U.S.A. Toll Free: +1 (833) 227-1658.

Phone: +1 (669) 207-5038

West Office

11258 Monarch Street, Unit H

Garden Grove, CA 92841, U.S.A. West Sales Phone: +1 (516) 682-4448

Phone: +1 (516) 682-4445 East Sales Phone: +1 (516) 682-4450 Midwest Sales Phone: +1 (516) 682-4453 South Sales Canada / Latin Sales Phone: +1 (516) 682-4408

Hitachi Kokusai Electric Europe GmbH

URL: http://www.hitachi-keu.com/

Frankfurt Head Office

Siemensstr. 9, D-63263 Neu-Isenburg, Germany Phone: +49 (0) 6102-8332-0, Fax: +49 (0) 6102-202616

London Office

Orion House, Bessemer Road, Welwyn Garden City, Herts, AL7 1HH. UK

Phone: +44 (0) 7808 330195

Hitachi Kokusai Linear Equipamentos Eletrônicos S/A

URL: http://www.hitachi-linear.com.br/ Rodovia BR 459, No121-A, Km 121 - Bairro Corrego Raso, Santa Rita do Sapucai, 37540-000, MG - Brazil

Phone: +55 (35) 3473-3473, Fax: +55 (35) 3473-3474

Hitachi Kokusai Electric



Fully Digital HDTV Production Camera

Z-HD6000





2.6 million pixel 3CMOS sensor HDTV production camera

The Z-HD6000 is a high-performance HDTV portable production

Hitachi has implemented the latest imaging technology by using newly developed 2.6 million pixel 3CMOS sensors to create outstanding HD images for new achievements in high sensitivity and no vertical smear.



Hitachi's advanced digital signal processing

Each essential part of the Hitachi Z-HD6000 camera system has its own DSP processor. Unique, independent DSP IC's are used for camera head processing, the transmission system and Camera Control Unit (CCU) processing. Hitachi's new, powerefficient digital signal processors are designed to work with future 2K imaging technologies, offering excellent return on investment. The Z-HD6000 achieves an outstanding signal-to-noise ratio specification of 60dB using Hitachi's proprietary low-noise circuit technology. Standard sensitivity is rated at F12 (59.94Hz)/F13 (50Hz) at 2000 lx. Clear images are obtained with little noise, even at high

High horizontal resolution performance of 1100TVL (Luminance channel) is the pinnacle of picture sharpness and is an attribute of the most transparent signal processing path of any Hitachi digital camera manufactured to date.

Dockable design

2-Piece Chassis Design

Hitachi's 2-piece chassis allows the use of Digital Fiber, Digital Triax and Wireless camera adapters to offer the greatest flexibility of any camera in this price class.

Streamlined Chassis

The Z-HD6000 chassis is a fully integrated, 2-piece design with no dongles or external adapters making it a fully functional HDTV production camera.

Digital signal transmission via Hybrid Fiber **Optical Cable**

The Z-HD6000 camera system utilizes industry standard Hybrid Fiber-optic cable (HFOC) connectors made of high-strength materials that insure durability and reliable performance under the most demanding TV production conditions. The maximum HFOC length with applied camera power and fully operational facilities is 4,000m (13,200 feet) with no utility power*. It provides 10X the distance of Multicore cable. Optical power meters at the camera head (via engineering menu) and CCU front panel indicate the optical condition of both transmitting and receiving signals independently to accurately depict proximity to the "digital cliff" (maximum cable distance) or provide basic HFOC diagnostics.

*HFOC distance with applied CCU power differs depending on system configuration. It is dependent on type of lens used, viewfinder, studio adapter, teleprompter and other accessories that may be connected thereby consuming power otherwise available for the camera head.





Superb High Definition picture reproduction & enhancement tools

Real-time Lens Aberration Correction (RLAC)

Modern HDTV lenses can still produce optical distortions. One of these called "Lateral chromatic aberration" can be reduced in certain lens models when used with the Z-HD6000 camera system. The Hitachi function is called RLAC (Real-time Lens Aberration Correction) and it dynamically corrects images using correction data provided by the lens, through a digital interface with the camera.

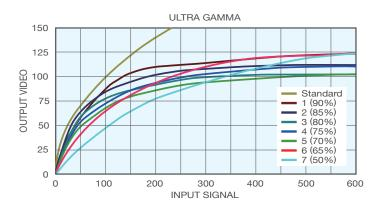


Luminance response tools

Black Stretch

The Z-HD6000's Black stretch function allows for better reproduction of dark or underexposed areas by evenly raising the luminance response without changing the pedestal or white clip/ knee settings. It is especially useful in high contrast image venues.

A new and useful function implemented in the Z-HD6000 is Ultra-Gamma, which provides seven different responses to dramatically increase exposure latitude of the camera in shooting conditions where lighting and scenery vary widely in intensity.



Color reproduction excellence

Triple-masking

The triple-masking function includes 12-vector, linear matrix and Skin tone masking providing users wide latitude in subject image color control. The 12-vector color corrector provides independent control of hue and saturation for six primary and six secondary combinations of colors. A 6-axis linear matrix provides overall color control for excellent, precise color rendition control. The Skin tone masking function provides "fine painting" (hue and saturation) of skin tones without affecting other colors in the scene.



Skin tone masking ON (Simulated image)

The Preset Masking function recalls known industry standard colorimetry values that are precisely calibrated at the factory. These color standards are: STANDARD (Hitachi standard) / ITU-709 / SMPTE240M /SMPTE-WIDE / NTSC / ÈBU.

Picture sharpness enhancement

Skin tone Detail

The Skin tone Detail functions allow a flesh-color based softening of the image to achieve a more youthful look for on-camera personalities. Two individual memories exist as well as a function to automatically detect the hue, saturation and luminance of the Skin tone to be affected. Furthermore, the Skin tone Detail level can be adjusted to follow the lens' zoom to avoid 'rubber faces' in wide angle shots while using the function.





Skin tone Detail ON (Simulated image)

High-chroma detail

The High-chroma detail adjustments allow precise control of the detail level in highly color-saturated portions of the picture such as the petals of a rose or a colorful fabric.



High-chroma detail ON (Simulated image)

Other Useful Production Camera Features

Prompter and Floor Monitor Power

The Z-HD6000 provides enough AC power to drive both a teleprompter and monitor through a Hybrid Fiber or Digital Triax CCU.

Floor Monitor Digital Video

The studio ON-AIR or Floor Monitor can be connected by SDI (digital) video directly from the camera head offering high quality critical

Professional Audio Intercom Connectors

Hitachi uses dependable XLR-professional type audio connectors for the 2 intercom and 2 MIC/LINE audio facilities.

Focus Assist

Focus Assist aids the camera operator in finding correct focus in the viewfinder. The Area Marker detects edges inside the area, while a focus indicator shows the actual detail level by a horizontal line.

Gray-Scale Automatic Setup

Z-HD6000 offers a Gray-Scale Auto-Setup function which automatically adjusts video parameters that can negatively affect images you are trying to capture and faithfully reproduce. Gain, Gamma, and Flare are corrected using a common 11-step gray scale chart and stored in memory.

Flexible Choice of Camera Control Units

Optical Fiber System

The Z-HD6000 camera system can employ 2 different model control units to suit your budget for Studio and Field production.

The CU-HD1000-S8 and CU-HD500 optical fiber CCUs (camera control units) can be used worldwide due to their 50/60Hz switchable universal power supplies. They furthermore comply with RoHS/WEEE directives*.

The CU-HD1000-S8 additionally has the ability to output 1080i (50/59.94) or 720p (50/59.94) and is a half-rack size 3RU's high, weighing 8.5kg (approx.).

The CU-HD500 is 88mm high and, of 2-RU EIA 19-inch rack width, weighing 9kg. (approx.).

Both CCUs employ the same control panels, data cables, accessories and peripherals.

*RoHS is abbreviation "Restriction of Hazardous Substances" in electrical and electronic equipment". It is a European Directive aiming to restrict the use of certain hazardous substances in the production commonly used in electrical and electronic equipment (EEE).

CU-HD1000-S8

Unique Optical Power Meter





CU-HD1000-S8 Rear Panel

CCU Features and Benefits

- Front panel Optical Power meter.
- Simultaneous HD-SDI and SD-SDI outputs with 2 channel embedded digital audio.
- Analog RGB or Y, B-Y, R-Y component outputs. (CU-HD1000-S8)
- 4 auxiliary returns. (CU-HD1000-S8)
- Dedicated teleprompter channel and AC power.
- ARIB-type color bar output.
- 2 channel balanced analog Mic audio outputs.
- Genlock with composite or tri-level sync.
- 2-tally (Red/Green) system.
- 2-channel, 2W/4W intercom system.
- RS-232C remote control.

CX-HD1000 Triax adaptor

■ TCP/IP Network connectivity via RJ45. (CU-HD1000-S8)

CU-HD500





CU-HD500 Rear Panel

TU-HD1000 Triax base station

Digital Triax System

Hitachi's Digital Triaxial cable transmission system addresses two application requirements from our customers worldwide.

- 1. It is the next best, completely digital, signal transport after fiber-optic cable. No other HDTV triaxial cable transmission system comes close.
- 2. In applications where traditional triax is already in use, substantial savings in cabling infrastructure costs can be realized.

Hitachi's patented Digital Triax System consists of the camera head triax adaptor and the corresponding TU-HD1000 camera control unit.

The main advantages and characteristics are:

- Hitachi's patented, fully digital, bi-directional signal transmission system.
- Completely Digital Employs no RF modulation or modems.
- Little to no signal degradation.
- Capitalizes on reduced costs and maintainability of triaxial cable & connectors.
- CCU includes 1080i (50/59.94) / 720p (50/59.94) cross-converter for D-SDI outputs.
- Can also operate on simple Coax cable with local head power.
- Built in, high-performance SDTV up/ down converters.
- Similar IO's as the CU-HD1000.

Remote Control Unit

- The RU-1000VR is a compact remote operation panel designed for easy operation of standard camera functions. Iris and master black adjustments employ "VR-type" rotary knob controls and commonly used controls and functions are directly and instantaneously accessible to the video control engineer.
- ■The RU-1500JY is a high performance touchscreen remote operation panel designed for ease of use. Easily adjustable using the 3.5" LCD touchscreen panel and rotary encoders, plus custom switches to further support the professional user in designing a personal workflow. The RU-1500JY provides an integrated SD card slot for transferring user setup and Scene File information, and Ethernet connectivity for control over an IP network.

Studio and Field Production Viewfinders

The Z-HD6000 camera system offers three choices for Studio or Field production viewfinders. Model VF-L90HD is a color 9-inch TFT-LCD screen and Model HDF-700H is a color 7-inch TFT-LCD screen which are designed for critical color viewing of the image. The LCD screen offers a wide viewing angle and fast response time for a lag free, crisp image.



VF-L90HD Viewfinder HDF-700H Viewfinder /AT-951 /AT-750



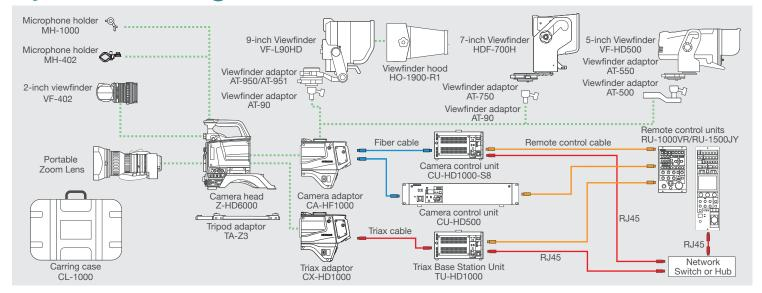
RU-1500JY

TFT-LCD screens are most suitable where precise composition and color evaluation of the image are required. The VF-HD500 model is a monochrome 5-inch CRT-type unit that is more suited for Sports and OB applications where high-brightness and contrast are required. Both our Studio and Field production viewfinders can be outfitted with alternate mounts thereby decreasing the overall system cost.



VF-HD500 Viewfinder /AT-550

System configuration chart



Fully Digital HDTV Production Camera Z-HD6000

Comora Hood 7	-HD6000 / Z-HD6000	nE .
Model Name	Z-HD6000	Z-HD6000E
Imaging Device	2/3-inch, CMOS image sense	
	Total pixels : 2,270(H) × 1,14	4(V) 2.6 million pixels
TV System	1,920(H) × 1,080(V) / 59.94i	1,920(H) × 1,080(V) / 50i
Optical system	F1.4 prism	
Optical Filters	1x manual filter wheel w/4 filt	•
	Clear, Cross, 1/16ND, 1/64N	
	ECC (Electronic Color Correct	,
	(3200K, 4300K, 5600K, 6300	
Sensitivity	F12 @ 2000 lx	F13 @ 2000 lx
	(3200 K, 89.9% reflectance)	(3200 K, 89.9% reflectance)
Signal to Noise Ratio	60dB (1080i) (typical)	
Horizontal resolution	1100TVL	
Depth of modulation	60% (typical) (800TV Lines	
Registration	0.01 % (excluding lens chara	acteristics)
Lens mount	B4 bayonet-type	
Gain selection	L (low) -3, 0dB	
	M (medium) 0, +3, +6, +9, +1	
	H (high) +3, +6, +9, +12, +15	
Electronic Shutter	1/100, 1/250, 1/500, 1/1000,	
	1/2000, AES	1/2000, AES
Power consumption	Camera head 16 W Head on	* * * * * * * * * * * * * * * * * * * *
Dimensions	133 (W) x 191 (H) x 262 (D) m	ım
Mass	2.1kg, 4.6lbs. Camera head	
Operating temperature	-10°C to +45°C, 14°F to 113°	
Input & Output	1x BNC HD-SDI VF out (Character ON/OFF)	
	or HD-SDI RET out	
	4-pin Multi connector for rem	
	20-pin Multi VF connector, 1:	
	3-pin XLR MIC-1 connector,	SD Memory Card Slot

9-inch viewfinde	er VF-L90HD
Construction	1080i/720p field frequency 59.94/50Hz
Number of pixels	1280(H) x 768(V) normal scan (16:9)
Color temperature	6500K
Input Signals	Analog Y/Pb/Pr/SYNC
Functions	BRIGHT, CONTRAST, PEAKING knob VR power on/off, tally on/off, Marker on/off, (center marker, 4 : 3 marker, area marker)
Internal tally	Red/Green
Dimensions	230(W) x 185(H) x 86(D)
Mass	1.6kg, 3.5lbs
Attachment (Option)	AT-951(mass: 1.6kg, 3.5lbs AT-90 (mass: 0.7kg, 1.54lbs)

7-inch Viewfinder HDF-700H	
Picture Resolution	800 (H) x 480 (V)
Input Signals	Analog Y/Pb/Pr
Internal tally	Red/Green
Dimensions	195 (W) x 153 (H) x 50 (D)mm
Mass	1.0kg, 2.2lbs approx.

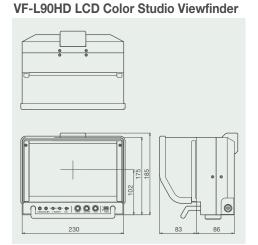
Fiber Camera A	daptor CA-HF1000 / CA-HF1000E
CCU connector	1x-type HFOC female connector (LEMO/Tajimi Type) SMPTE-304M-type
Video transmission system	Fully digital, bi-directional, 10-bit, 4 : 2 : 2 sampling, SMPTE-274M
Intercom	2x channel, 5-pin each XLR, channel selection, MIC on/off, volume
Program audio	2x, PGM audio level controls w/ Chnl1 & Chnl2 intercom mix
Teleprompter power output	1x 5-pin, 230VAC, 60W to 100W, external prompter Tally drive out (depending on configuration accessories)
Microphones	Chnl1 & 2 Line or MIC level select (MENU), with phantom power on/off
Return/ Aux switcher	2-channel, 4-input remote AUX/VF video select connector (RET control)
Video Inputs & Outputs	2x HD-SDI out, 1x SD analog teleprompter out shared with Genlock in
Other I/O	1x 5-pin script lamp +12VDC (1.0A max) 1x 6-pin VF AUX return (for use in cranes or extended Head/VF configurations) 1x 4-pin XLR, 12VDC, power input
Mass	2.2kg, 4.8lbs.

2-inch Viewfinder VF-402 (59.94Hz) / VF-402E (50Hz)	
Construction	Metal Die-cast chassis & mount
	2-inch BW 16:9 CRT
	Diopter (CRT Focus Ring)
	VF angle rotation
	X-Y mechanical movement
Resolution	650 TV lines
Functions	BRIGHT, CONTRAST, PEAKING knob VR (front facing)
Internal tally	Red/Green
Tally switch	Tally switch OFF
	NORMAL
	HIGH

B&W CRT Viewfinder VF-HD500 (59.94Hz) / VF-HD500E (50Hz)		
Construction	High-impact plastic	
CRT	5-inch B&W 4: 3 CRT with removable hood	
Resolution	750TVL	
Functions	Bright, Contrast, Peaking, knobs VR front-facing	
Internal Tally	Red/ Green, Front-facing high brightness lamp	
Tally controls	Tally On/ Off	
Mass	1.8kg, 4lbs	
Power consumption	15W (approx.)	

	A-1 mechanical movement
Resolution	650 TV lines
Functions	BRIGHT, CONTRAST, PEAKING knob VR (front faci
Internal tally	Red/Green
Tally switch	Tally switch OFF
	NORMAL
	HIGH
B&W CRT Viewfi	nder VF-HD500 (59.94Hz) / VF-HD500E
Construction	High-impact plastic
CRT	5-inch B&W 4 : 3 CRT with removable hood
Resolution	750TVL
Functions	Bright, Contrast, Peaking, knobs VR front-facing
Internal Tally	Red/ Green, Front-facing high brightness lamp
Tally controls	Tally On/ Off
Mass	1.8kg, 4lbs
Power consumption	15W (approx.)

DIMENSIONS





VF-HD500 B&W CRT Studio Viewfinder
252 65.5 140

Camera Control Unit	Camera Control Unit CU-HD1000-S8 (59.94Hz) / CU-HD1000E-S8 (50Hz)	
Genlock	1x BNC, B-BST 0.45Vp-p/75Ω (loop through)	
	HDTV tri-level sync 0.60Vp-p/75Ω (loop through)	
Digital Return 1/2/3/4	4x BNC, HD SDI or SD SDI	
Analog Return 1/2	2x BNC, VS or VBS 1.0Vp-p/75Ω (loop through)	
Prompt	1x BNC, VS or VBS 1.0Vp-p/75Ω (loop through)	
Intercom (Headset)	5-pin XLR, -60dBm	
Communication	1x D-sub 25-pin,Incom,Tally	
Intercom	0dBm / 600Ωat 4Wire,0dbu or -15dbu/200Ωat 2Wire	
PGM	0dBm / 600Ω	
R/G TALLY	DC or contact supply	
Output signals		
ENCR	3x BNC, VBS 1.0Vp-p/75Ω	
R-Y or	1x BNC, NTSC : 0.7Vp-p, PAL : 0.525Vp-p/ 75Ω	
R	VS 1.0Vp-p/ 75Ω (Selectable)	
Y or	1x BNC, VS 1.0Vp-p/ 75Ω	
G	1x BNC, VS 1.0Vp-p/ 75Ω (Selectable)	
B-Y or	1x BNC, NTSC : 0.7Vp-p, PAL : 0.525Vp-p/ 75Ω	
В	VS 1.0Vp-p/ 75Ω (Selectable)	
Digital Out	3x BNC, HD-SDI (Embedded audio available)	
	3x BNC, HD-SDI or SD-SDI selectable (Embedded audio available)	
	HD-SDI or SD-SDI selectable PIX (Embedded audio available)	
PIX (R,G,B,ENCR)	1x BNC, VS or VBS 1.0Vp-p/ 75Ω	
WFM OUT (R,G,B,ENCR)	1x BNC, VS or VBS 1.0Vp-p/ 75Ω	
MIC OUT 1	1x XLR, 3-pin, 0dBm/ 600Ω	
MIC OUT 2	1x XLR, 3-pin, 0dBm/ 600Ω	
Intercom (headset)	1x XLR, 5-pin, 0dBu Max +15dB	
Remote 1	1x 4-pin, 1.5Vp-p or 1x D-sub, 9-pin RS-232C (Switchable)	
Remote 2	1x 4-pin, 1.5Vp-p	
TALLY OUT	1x D-sub 9-pin	
R/G Tally	Contact or Voltage selectable	
WFM control	1x D-sub 15-pin WFM 0-7, 0/5V,	
Power supply voltage	CU-HD1000J AC100V @ 50/60Hz	
	CU-HD1000U AC117V @ 60Hz	
	CU-HD1000E AC230V @ 50Hz	
HFOC maximum cable distance	1,000111 (10,000 1000, 111111110 111111) 0011101	
Operating temperature	0°C to 40°C, 32°F to 104°F	
Mass	8.5kg, 19.1lbs.	
Power consumption	210W approx. (AC operation, including SK-HD1000,	
	VF-402 and AUX POWER OUT 100VA)	

Camera Control U	nit CU-HD500 (59.94Hz) /CU-HD500E (50Hz)	
Genlock	1x BNC, B-BST 0.45Vp-p/75Ω (loop through)	
	HDTV tri-level sync 0.60Vp-p/75Ω (loop through)	
Digital Return 1/2	1x BNC, HD SDI or SD SDI	
Prompt	1x BNC, VS or VBS 1.0Vp-p/75Ω (loop through)	
Intercom (Headset)	5-pin XLR, -60dBm	
Communication	1xD-sub 25-pin,Incom,Tally	
Intercom	0dBm / 600Ω at 4Wire, 0dbu or -15dbu / 200Ω at 2Wire	
PGM	0dBm / 600Ω	
R/G TALLY	Contact or DC supply	
Digital Out	2x BNC, HD-SDI (Embedded audio available)	
	4x BNC, HD-SDI or SD-SDI selectable (Embedded audio available)	
	HD-SDI or SD-SDI selectable PIX (Embedded audio available)	
MIC OUT 1	1x XLR, 3-pin, 0dBm/ 600Ω	
MIC OUT 2	1x XLR, 3-pin, 0dBm/ 600Ω	
Intercom (headset)	1x XLR, 5-pin, 0dBu Max +15dB	
Remote 1	1x 4-pin, 1.5Vp-p	
Remote 2	1x 4-pin, 1.5Vp-p	
MIC REMOTE	1x D-sub 15-pin MIC1.2 GAIN	
TALLY OUT	1x D-sub 9-pin	
R/G Tally	Contact or Voltage selectable	
WFM control	1x D-sub 15-pin WFM 0-7, 0/5V	
Power supply voltage	CU-HD500J AC100V @ 50/60Hz	
	CU-HD500U AC117V @ 60Hz	
	CU-HD500E AC230V @ 50Hz	
HFOC maximum cable distance	1,000m (10,200 100t) With the dumty power	
Operating temperature	0°C to 40°C, 32°F to 104°F	
Mass	9kg, 19.8lbs	
Power consumption	300W approx. (AC operation, including SK-HD1000,	

^{*} The maximum length of the cable supplying power to the camera varies with the camera system configuration and with the type of optical fiber cable.

VF-402 and AUX POWER OUT 100VA)

Traix Base Station	TU-HD1000 (59.94Hz) / TU-HD1000E (50Hz)
Genlock	1x BNC, B-BST 0.45Vp-p/75Ω (loop through)
	HDTV tri-level sync 0.60Vp-p/75Ω (loop through)
Digital Return 1/2/3/4	4x BNC, HD SDI or SD SDI
Analog Return 1/2	2x BNC, VS or VBS 1.0Vp-p/75Ω (loop through)
Prompt	1x BNC, VS or VBS 1.0Vp-p/75Ω (loop through)
Intercom (Headset)	5-pin XLR, -60dBm
Communication	1x D-sub 25-pin,Incom,Tally
Intercom	0dBm / 600Ω at 4Wire,0dbu or -15dbu/200Ω at 2Wire
PGM	0dBm/ 600Ω
R/G TALLY	DC or contact supply
Output signals	
ENCR	3x BNC, VBS 1.0Vp-p/75 Ω
R-Y or	1x BNC, NTSC : 0.7Vp-p, PAL : 0.525Vp-p/ 75Ω
R	VS 1.0Vp-p/ 75Ω (Selectable)
Y or	1x BNC, VS 1.0Vp-p/ 75Ω
G	1x BNC, VS 1.0Vp-p/ 75Ω (Selectable)
B-Y or	1x BNC, NTSC : 0.7Vp-p, PAL : 0.525Vp-p/ 75Ω
	VS 1.0Vp-p/ 75Ω (Selectable)
Digital Out	3x BNC, HD-SDI (Embedded audio available)
	3x BNC, HD-SDI or SD-SDI selectable (Embedded audio available)
	HD-SDI or SD-SDI selectable PIX (Embedded audio available)
PIX (R,G,B,ENCR)	1x BNC, VS or VBS 1.0Vp-p/ 75Ω
WFM OUT (R,G,B,ENCR)	1x BNC, VS or VBS 1.0Vp-p/ 75Ω
MIC OUT 1	1x XLR, 3-pin, 0dBm/ 600Ω
MIC OUT 2	1x XLR, 3-pin, 0dBm/ 600Ω
Intercom (headset)	1x XLR, 5-pin, 0dBu Max +15dB
Remote 1	1x 4-pin, 1.5Vp-p or 1x D-sub, 9-pin RS-232C (Switchable)
Remote 2	1x 4-pin, 1.5Vp-p
TALLY OUT	1x D-sub 9-pin
R/G Tally	Contact or Voltage selectable
WFM control	1x D-sub 15-pin WFM 0-7, 0/5V,

Triax Camera Adaptor CX-HD1000 (59.94Hz) / CX-HD1000E (50Hz) 1x-Triax connector

0°C to 40°C, 32°F to 104°F

7.9Kg,17.4lbs.

TU-HD1000J AC100V @ 50/60Hz TU-HD1000U AC117V @ 60Hz TU-HD1000E AC230V @ 50Hz

VF-402 and AUX POWER OUT 100VA)

210W approx. (AC operation, including SK-HD1000,

Video transmission system	Fully digital, bi-directional, 10-bit, 4 : 2 : 2 sampling, SMPTE-274M
Intercom	2x channel, 5-pin each XLR, channel selection, MIC on/off, volume
Program audio	2x, PGM audio level controls w/ Chnl1 & Chnl2 intercom mix
Teleprompter power output	1x 5-pin, 230VAC, 60W to 100W, external prompter Tally drive out (depending on configuration accessories)
Microphones	Chnl 1 & 2, Line or MIC level select (MENU), with phantom power on/off
Return/ Aux switcher	Remote AUX/VF video select connector (RET control)
Video Inputs & Outputs	2x HD-SDI out (1x HD/SD-SDI Cam/Ret, SD-SDI PPT switchable) 1x SD analog out (VBS/PPT), Genlock (Tri-level sync) switchable
Other I/O	1x 5-pin script lamp +12VDC (1.0A max) 1x 6-pin VF AUX return (for use in cranes or extended Head/VF configurations) 1x 4-pin XLR, 12VDC, power input
Mass	2.6kg, 5.7lbs